

Robustline damper actuator for operating air dampers in industrial plants and in the technical building installations

- For air dampers up to approx. 1.6 m²
- Torque 8 Nm
- Nominal voltage AC/DC 24 V
- · Control: Open-close or 3-point
- · Auxiliary switch

Optimum protection against

- · Corrosion and chemical influences
- UV radiation
- · Damp and condensation



Technical data			
Electrical data	Nominal voltage	AC 24 V, 50/60 Hz / DC 24 V	
	Nominal voltage range	AC/DC 19.2 28.8 V	
	Power consumption Operation	1.5 W @ nominal torque	
	At rest	0.2 W	
	Wire sizing	4 VA	
	Auxiliary switch	1 x EPU, 1 mA 3 (0,5) A, AC 250 V □ (adjustable 0 100%)	
	Connection Motor	Halogen-free cable 1 m, 3 x 0.75 mm ²	
	Auxiliary switch	Halogen-free cable 1 m, 3 x 0.75 mm ²	
Functional data	Torque (nominal torque)	Min. 8 Nm @ nominal voltage	
	Direction of rotation	Reversible with switch 0 resp. 1	
	Manual override	Gearing latch disengaged with pushbutton, can be locked	
	Angle of rotation	Max. 95°	
		mechanical end stops	
	Running time	150 s / 90°∢	
	Sound power level	Max. 35 dB (A)	
	Position indication	Mechanical, pluggable	
Safety	Protection class	III Safety extra-low voltage	
	Degree of protection	IP66 + IP67	
	EMC	CE according to 2004/108/EC	
	Low-voltage directive	CE according to 2006/95/EC	
	Mode of operation	Typ 1.B (EN 60730-1)	
	Rated impulse voltage	0.8 kV (EN 60730-1)	
	Control pollution degree	4 (EN 60730-1)	
	Ambient temperature	−30 +50°C	
	Non-operating temperature range	–40 +50°C	
	Ambient humidity	100% r.H.	
	Maintenance	Maintenance-free	
Dimensions / Weight	Dimensions	See «Dimensions» on page 3	

Safety notes



Weight

• The actuator is not allowed to be used outside the specified field of application, especially in aircraft or in any other airborne means of transport.

Approx. 1.3 kg

- It may only be installed by suitably trained personnel.
 All applicable legal or institutional installation regulations must be complied with.
- The cover of the protective housing may be opened for adjustment and servicing. When it is closed afterwards, the housing must seal tight (see installation instructions).
- The device on the inside may only be opened up in the factory. It does not contain any parts that can be replaced or repaired by the user.
- · The cable must not be removed from the device.

Robustline damper actuator, AC/DC 24 V, 8 Nm, with auxiliary switch



Safety notes

(continued)

- When calculating the required torque, the specifications supplied by the damper manufacturers (cross section, design, installation site), and the air flow conditions must be observed.
- The device contains electrical and electronic components and is not allowed to be disposed
 of as household refuse. All locally valid regulations and requirements must be observed.
- The information on chemical resistance refers to laboratory tests with raw materials and finished products and to trials in the field in the areas of application indicated.
- The materials used may be subjected to external influences (temperature, pressure, constructional fixture, effect of chemical substances etc.), that cannot be simulated in laboratory test or field trials.
- The information regarding areas of application and resistance can therefore only serve as a guideline. In case of doubt, we recommend that you definitely carry out a test. This information does not imply any legal entitlement. Belimo will not be held liable and will provide no warranty. The chemical or mechanical resistance of the materials used is not alone sufficient for judging the suitability of a product. Regulations pertaining to combustible liquids such as solvents etc. must be taken into account with special reference to explosion protection.

Product features

Fields of application

The actuator is particularly suited for use in difficult conditions, e.g. in the field of:

- Wood drying
- Animal breeding
- Food processing
- Agricultural
- Swimming baths / Bathrooms
- Rooftop units
- General outdoor applications
- Changing atmosphere

Resista	ances
---------	-------

Test	Test standard	Testing body	
Noxious gas tests	EN 60068-2-60	Fraunhofer Institute ICT / DE	
Salt fog spray test	EN 60068-2-52	Fraunhofer Institute ICT / DE	
Ammoniac test	DIN 50916-2	Fraunhofer Institute ICT / DE	
Climatic test	IEC 60068-2-30	Trikon Solutions AG / CH	
Disinfectants (animals)		Trikon Solutions AG / CH	
UV test	EN 60068-2-5	Quinel / Zug CH	
(Solar radiation at ground level)	lar radiation at ground level) EN 60068-2-63		

Used materials

Actuator parts	Material
Actuator housing	Polypropylene (PP)
Cable glands / hollow shaft	Polyamide (PA)
Connection cable	FRNC
Clamp / screws in general	Steel 1.4404
seals	EPDM
Form-fit insert	Anodised aluminium

Simple direct mounting

Simple direct mounting on the damper spindle with a universal spindle clamp, supplied with an anti-rotation strap to prevent

Manual override

Manual override with pushbutton possible (the gear is disengaged for as long as the button is pressed or remains locked).

Adjustable angle of rotation

High functional reliability

The actuator is overload-proof, requires no limit switches and automatically stops when the end stop is reached.

Flexible signalization

Flexible signalization with adjustable auxiliary switch (0 ... 100%).

Robustline damper actuator, AC/DC 24 V, 8 Nm, with auxiliary switch



Accessories

	Description	Data sheet		
3	Various form-fit inserts	T2 - Z-NM		

Mechanical accessories

Wiring diagrams

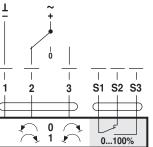
Note

Electrical installation

- · Connect via safety isolation transformer.
- Other actuators can be connected in parallel. Note the performance data

Open-close control S1 S2 S3 3 0 1 0...100%





Cable colours:

- 1 = black 2 = red 3 = white S1 = violet S2 = red S3 = white

Direction of rotation

Auxiliary switch



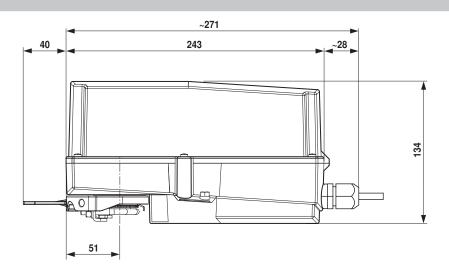


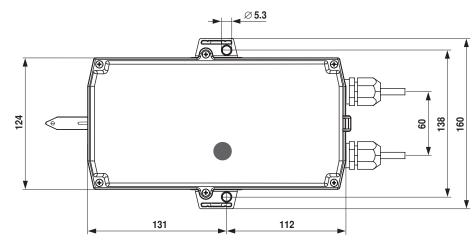




Dimensions [mm]

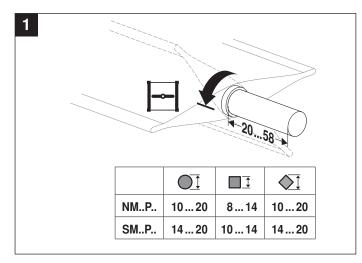
Dimensional drawings

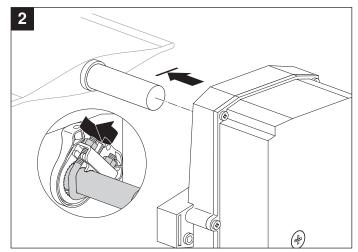


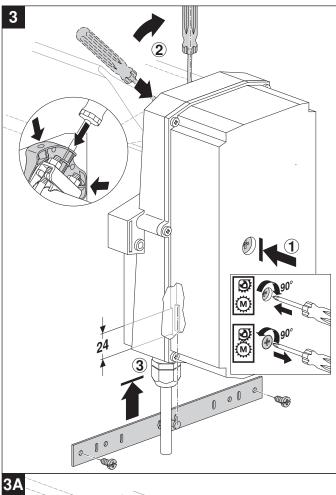


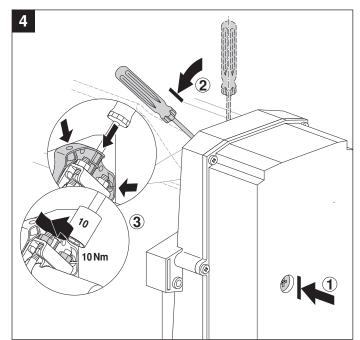
Damper spindle	Length	O Ī	I	<u>♦Ī</u>
	2058	820	814	1020

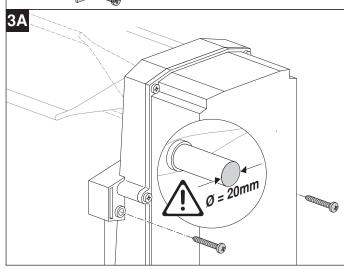


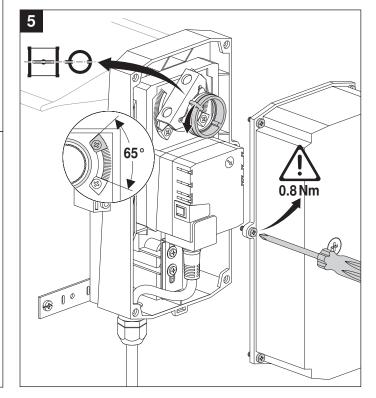




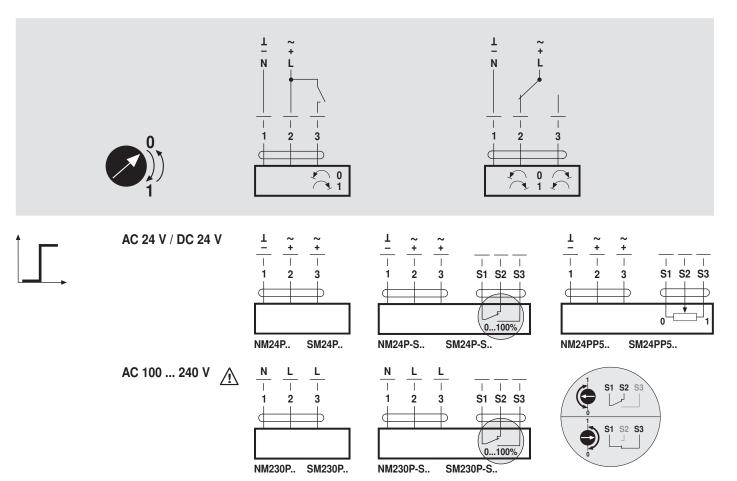






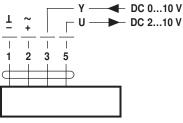








AC 24 V / DC 24 V



NM24P-SR.. SM24P-SR.. SM24P-MF..



